RESEARCH ARTICLE

Open Access



eHealth interventions for the prevention of depression and anxiety in the general population: a systematic review and meta-analysis

M. Deady^{1,4*}, I. Choi², R. A. Calvo³, N. Glozier², H. Christensen⁴ and S. B. Harvey^{1,4,5}

Abstract

Background: Anxiety and depression are associated with a range of adverse outcomes and represent a large global burden to individuals and health care systems. Prevention programs are an important way to avert a proportion of the burden associated with such conditions both at a clinical and subclinical level. eHealth interventions provide an opportunity to offer accessible, acceptable, easily disseminated globally low-cost interventions on a wide scale. However, the efficacy of these programs remains unclear. The aim of this study is to review and evaluate the effects of eHealth prevention interventions for anxiety and depression.

Method: A systematic search was conducted on four relevant databases to identify randomized controlled trials of eHealth interventions aimed at the prevention of anxiety and depression in the general population published between 2000 and January 2016. The quality of studies was assessed and a meta-analysis was performed using pooled effect size estimates obtained from a random effects model.

Results: Ten trials were included in the systematic review and meta-analysis. All studies were of sufficient quality and utilized cognitive behavioural techniques. At post-treatment, the overall mean difference between the intervention and control groups was 0.25 (95% confidence internal: 0.09, 0.41; p = 0.003) for depression outcome studies and 0.31 (95% CI: 0.10, 0.52; p = 0.004) for anxiety outcome studies, indicating a small but positive effect of the eHealth interventions. The effect sizes for universal and indicated/selective interventions were similar (0.29 and 0.25 respectively). However, there was inadequate evidence to suggest that such interventions have an effect on long-term disorder incidence rates.

Conclusions: Evidence suggests that eHealth prevention interventions for anxiety and depression are associated with small but positive effects on symptom reduction. However, there is inadequate evidence on the medium to long-term effect of such interventions, and importantly, on the reduction of incidence of disorders. Further work to explore the impact of eHealth psychological interventions on long-term incidence rates.

Keywords: Depression, Anxiety, Prevention, Subclinical, eHealth, Mental disorder, Resilience

⁴Black Dog Institute, Randwick, NSW 2031, Australia Full list of author information is available at the end of the article



^{*} Correspondence: m.deady@unsw.edu.au

¹School of Psychiatry, University of New South Wales, Sydney, NSW 2052, Australia

Background

Anxiety and depression, often termed 'common mental disorders' (CMD) because of their high prevalence rates in the general population [1], are associated with a substantial loss of quality of life for patients and their relatives [2, 3], increased mortality rates [4], high levels of service use, and enormous economic costs [5–8]. Major depression is currently the fourth leading cause of disease burden worldwide, and is expected to rank first in disease burden in high-income countries by the year 2030 [9].

To date, most of the effort to reduce the burden of these disorders has been targeted at ensuring treatment is given to those with existing disorders. Although effective treatments are available, cost-effectiveness models suggest that even in the unlikely event of optimal treatment being delivered to all cases, only 35 to 50% of the overall burden of common mental disorders would be alleviated [10]. As a result, policy makers and researchers have begun to consider strategies aimed at prevention [11, 12].

To date, however, there has been little consensus about what preventive strategies would be both effective and feasible to roll out to whole populations [13, 14]. Prevention programs can be universal (directed at an entire population), selective (only those at high risk), or indicated (only those with emerging symptoms) [15]. The relative effectiveness of the different types of prevention as they relate to mental health remains unclear. Additionally, levels of CMD symptomatology are often treated as proxy for the disorder itself (where full diagnostic interviews are not conducted) and, as such, prevention efforts in many cases target symptom reduction as a primary outcome with the view that reduction in symptomatology is likely to both reduce incidence and have positive effects on overall wellbeing and quality of life [16]. Although, it is now well accepted that it should be possible to prevent at least some new cases of CMD [17–19], it is important to consider the full spectrum of prevention models in evaluation. However, the cost associated with delivering most face-to-face psychological prevention programs has made large scale roll-outs unfeasible. The advent of technological innovation and eHealth interventions provides an opportunity to offer accessible, acceptable, easily disseminated low-cost interventions on a wide scale. It is known that certain eHealth interventions can have positive effects on symptoms of depression [20-23] and anxiety disorders [24, 25] among those with clinically relevant symptom levels. However, much less attention has been given to preventative interventions in this area. Similarly, in most eHealth trials no ceiling cut-offs are applied to inclusion criteria, making it difficult to determine how such interventions perform as prevention. Unwell populations are likely to differ in terms of motivation or responsiveness to intervention, compared to at-risk, subclinical, and general populations. As such, there is a need to look specifically at these non-clinical populations to precisely understand effective prevention interventions.

The aim of this systematic review and meta-analysis is to examine the effects of eHealth psychological interventions aimed at participants without clinically diagnosable common mental disorders on reduction of anxiety and depression symptoms and incidence. We also examined the relative effects of universal, selective/indicated prevention programs.

Methods

Search strategy

Consistent with methods detailed in the Cochrane Collaboration's Handbook [26] and PRISMA statement for systematic reviews [27], the search strategy comprised two steps. First, a comprehensive literature search was conducted using the electronic databases PubMed, PsycINFO, EMBASE, and Cochrane library for relevant articles published from 2000 to January 2016. The search strategy was limited to these years due to the first internet trials focused on mental health appearing in the literature at this time [28]. A combination of keywords relating to mental health, prevention, eHealth, and randomized controlled trials were used (Table 1). Secondly, the reference lists of all included studies from the above strategy were also examined to identify any relevant publications that had not been considered and a final search of PubMed for related articles of all included studies. Finally, a Google Scholar search was conducted to search for any other relevant literature. Figure 1 summarizes the systematic search strategy.

Inclusion and exclusion criteria

The criteria used for inclusion in this review were: (a) Subclinical or nonclinical sample (or studies that split into subclinical/diagnosed), this required either a diagnostic tool at baseline or the use of a subclinical cut-off on a validated measure in order to exclude cases; (b) Population aged between 18 and 64 years; (c) Primary outcome either incidence or symptom reduction of common mental disorder (depressive or anxiety disorder); (d) eHealth-based psychological intervention; and (e) randomised controlled trial comparing the intervention to a control group.

Articles excluded from the review were (a) not peerreviewed; (b) uncontrolled; (c) not published in English; (d) used a child/adolescent or elderly population; (e) used a non-general population (e.g., post-natal, comorbid, chronic pain—as these interventions are likely to be limited in generalisability to wider population. Tertiary/ workplace populations were acceptable). When multiple publications from the same study population were

Table 1 Search strategy terms

Mental health AND	Prevention AND	Study design AND	eHealth AND	Title search
depress ^a .tw.	prevent ^a .tw.	RCT.tw.	eHealth.tw.	prevent ^a .ti.
anxi ^a .tw.	resilienc ^a .tw.	efficacy.tw.	internet ^a .tw.	resilienc ^a .ti.
mood disorder.tw.	at-risk ^a .tw.	random allocation.tw.	online.tw.	at-risk ^a .ti.
common mental ^a .tw.	at risk ^a .tw.	effectiveness.tw.	app.tw.	at risk ^a .ti.
obsessive compulsive.tw.	early intervention ^a .tw.	exp randomized controlled trial/	self-directed/ self directed.tw.	early intervention ^a .ti.
panic.tw.	subsyndromal ^a .tw.	randomi ^a .tw.	web-based/web based.tw.	depress ^a .ti.
post-traumatic stress.tw.	subthreshold ^a .tw.	trial.tw.	smart-phone ^a / smartphone ^a .tw.	common mental ^a .ti.
	subclinical ^a .tw.	controlled clinical trial/	mobile phone ^a .tw.	anxi ^a .ti.
		clinical trial/	cell phone ^a .tw.	subsyndromal ^a .ti.
			technology-assisted.tw.	subthreshold ^a .ti.
			mHealth	subclinical ^a .ti.
			mobile health.tw.	
			unsupported.tw.	
			unguided.tw.	
			self-help/ self help.tw.	
			self-guided/ self guided.tw.	
			app-based.tw.	

^aRetrieves all possible suffix variations of the root word indicated

available, we report data from the most recent/relevant publication.

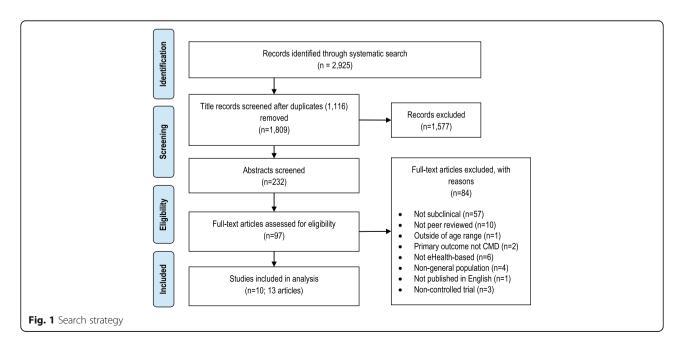
Data selection

Two researchers (M.D. and I.C.) independently analysed each title and abstract in order to ascertain their relevance. Agreement was substantial at 83% (Kappa = 0.62, SE of Kappa = 0.05; 95% CI: 0.52 to 0.73; $p \le 0.001$). The full texts of the remaining studies (including

discrepancies) were similarly analysed by two researchers to exclude papers that did not meet inclusion criteria. Agreement was 93% (Kappa = 0.80, SE of Kappa = 0.09; 95% CI: 0.62 to 0.97; $p \le 0.001$). In order to achieve consensus, any disagreements were discussed and resolved.

Data extraction

The criteria used for data extraction from studies were adapted from the Cochrane Collaboration's Handbook:



Systematic Reviews of Health Promotion and Public Health Interventions [26]. These criteria relate to the intervention sample characteristics, type of intervention (length, design, follow-up period, age-appropriateness), and outcome indicators. All data required for effect size calculation was entered into STATA version 12.0 [29]. Where additional information was required study authors were contacted using correspondence addresses on the study reports. All authors responded.

Quality assessment

The quality of the identified studies was assessed using the Downs and Black checklist [30]. This scale was identified as appropriate for the present review as it was specifically developed for the domain of public health. The Downs and Black checklist has been associated with good criterion validity (r = 0.90) [31], good inter-rater reliability (r = 0.75) and has previously been used in similar reviews [32, 33]. The 27-item checklist is comprised of five subscales measuring reporting, external validity, internal validity, and power.

Minor modifications were made to the tool for use in this review. The scoring for question 27 on power was simplified to either zero or one, based on whether or not there was sufficient power in the study to detect a clinically significant effect (i.e., studies reporting power of less than 0.80 with alpha at 0.05 obtained a zero score). The maximum score for the modified checklist was 28 with all individual items rated as either yes (= 1) or no/unable to determine (= 0), with the exception of item 5, "Are the distributions of principals confounders in each group of subjects to be compared clearly described?" in which responses were rated as yes (= 2), partially (= 1) and no (= 0). Scores were grouped into four categories based on ranges: Excellent (26 to 28), good (20 to 25), fair (15 to 19) and poor (14 and less). These changes were in line with previous studies [33, 34]. Quality assessments were completed by two independent reviewers with 95% agreement (Kappa = 0.89, SE of Kappa = 0.03; 95% CI: 0.83 to 0.95; $p \le 0.001$). In order to achieve consensus, any disagreements were discussed and resolved.

Statistical analysis

As reduction in symptoms was the primary outcome in all the eligible studies, the main analysis was conducted using symptoms of depression or anxiety as the outcome respectively. Secondary sub-analyses were conducted to compare different forms of prevention (universal vs selective/indicated). Both post-intervention and follow-up effects are reported separately. As all the studies measured depression/anxiety using varying psychometric scales, the effect size measure was represented by the standardized mean differences (SMD), which compares the scores of the treatment and control group post-

intervention, with 95% CIs. The effect size was calculated by subtracting the average score of the intervention group from that of the control group, and dividing the result by the pooled standard deviations. A positive effect size indicates superior effects of intervention group compared to the control group. In a clinical treatment setting, effect sizes of 0.8, 0.5 and 0.2 are considered to be large, moderate and small, respectively [35]. At a population level, when considering prevention interventions, small effect sizes are considered relevant.

In the studies that included two intervention groups, SMD were computed for each treatment-control comparison, and the number of subjects in the control group was evenly divided among the intervention groups to ensure that each participant was only included once in the analysis. If more than one outcome measure was used (e.g., Beck Depression Index and Beck Anxiety Index) these studies were included in both analyses.

The meta-analyses were performed in Stata/IC release 12.1 [29] statistical programming software. For the outcome scores, the pooled mean effect sizes are expressed as SMD with 95% confidence intervals (95% CI). To compare the dichotomous outcome variables (i.e. incidence rates), the pooled effects were presented as risk ratios (RR) with 95% CIs. The studies were weighted by the inverse-variance method. As considerable heterogeneity due to population and methodological diversity was expected, we calculated pooled effect size estimates using the random effects model (REM). The REM is a more conservative approach that assumes that all studies are estimating different effects resulting from variations in factors such as study population, sampling variation within and between studies, and as a result produces wider confidence intervals [36, 37].

To test for heterogeneity, effect sizes were measured using Cochran's Q-statistic, for which a P < 0.1 was regarded as significant heterogeneity [36]. As the Cochran's test only indicates the presence of heterogeneity and not its magnitude, we also reported the I^2 statistic, which estimates the percentage of outcome variability that can be attributed to heterogeneity across studies. An I^2 value of 0% denotes no observed heterogeneity, whereas, 25% is "low", 50% is "moderate" and 75% is "high" heterogeneity [38].

Publication bias occurs when the published studies are unrepresentative of all conducted studies due to the tendency to submit or accept manuscripts on the basis of the strength or direction of the results [39]. We examined this form of bias through a funnel plot with the SMD plotted against the SMD standard error. Due to the limited number of studies included, the presence of asymmetry can be difficult to determine by inspection of the funnel plot, thus, Egger's linear regression model was used to statistically test for asymmetry [40].

Results

Overview of search results and included studies

The detailed search in all databases identified a total of 1808 titles (following the removal of duplicates). One additional article was identified; this paper was a recent follow-up study to an included paper [41], resulting in a total of 1809 articles. After the independent selection process, 13 articles were identified as relevant to the research question and included in the analysis. Of these 13, three were follow-up papers to included studies, meaning there were 10 independent samples with a total of 4522 (relevant) participants. Summaries of the 10 independent samples are provided in Table 2.

Four of the 10 independent samples utilized a clinical diagnostic tool to rule out current mental health diagnosis at baseline [42–45]. Five of the remaining six used recommended subclinical cut-offs on validated self-reported measures of depression and anxiety [46–50]. The final study used a cut-off on a self-report measure of mental disorder risk to determine the subclinical subgroup relevant to this review [51].

Tertiary students were the sample population of four studies from the US [47, 48], the UK [51], and Norway [49]. The remaining studies targeted general population adults in the US [46], Australia [43, 50], and Germany [42], Japanese workers [44] and older Dutch citizens [45].

Types of intervention

Symptom reduction was the primary outcome in all studies, with true prevention in the form of reduced 12-month *incidence* rates an outcome measure in only two studies [41, 52]. Depression was the sole focus in six studies [42, 44–46, 49, 50], anxiety in one study [43] and both conditions were primary outcomes in the remaining three studies [47, 48, 51]. Despite self-selection biases inherent to (opt-in) research trials, five trials could be considered universal prevention [43, 44, 46–48], in that they recruited from general, healthy populations and had no low-end cut-off for inclusion. Four trials were indicated prevention [42, 45, 49, 50]—as these recruited symptomatic groups—and one trial was selective prevention [51], targeting those with specific personality traits.

With the exception of Acceptance and Commitment Therapy (ACT) [48] and unspecified self-help emails [50], the interventions were all labelled as Cognitive Behavioural Therapy (CBT). Morgan and colleagues [50] claimed the self-help emails were aimed at persuasive framing, tailoring, goal setting, and limiting cognitive load. Buntrock and colleagues [42] used a behavioural and problem-solving form of CBT. Personality traits were the focus of Musiat and colleagues' [51] CBT program, while self-monitoring, cognitive restructuring, assertiveness, problem solving, and relaxation were listed as the major component of the remaining programs. Four

studies were completely unsupported [45, 46, 50, 51], two included automated email support only [48, 49]. The remaining studies utilised a variety of non-clinical reminders (e.g. email, telephone [43]), SMS/email reminders in combination with optional homework feedback [42, 44] and a facilitated session [47].

Quality

The studies ranged from "fair" to "good" in quality (16–24) (Table 2). Thus, all were included in the meta-analysis. In three [46, 48, 49] of the five studies where only a subgroup met review criteria, sample size was small. Half the studies [40, 42–44, 46] had medium to long-term follow-ups (at least 6 months) and the majority of studies utilised some form of active-control condition [42–45, 47, 50, 51].

Effects at post-intervention outcomes

The SMDs for symptom reduction immediately after the interventions occurred is presented in Fig. 2. For depression outcome studies, the overall mean difference between the intervention and control groups was 0.25 (95% CI: 0.09, 0.41; p=0.003). A high degree of heterogeneity was detected (Q = 36.35; $I^2=77.9\%$; $p\leq0.001$). For anxiety outcome studies, the overall mean difference between the intervention and control groups was 0.31 (95% CI: 0.10, 0.52; p=0.004). A moderate to high degree of heterogeneity was detected (Q = 11.86; $I^2=66.3\%$; p=0.018).

Effects at follow-up (at least 6-month)

The SMDs at follow-up and the pooled mean effect size for the four depression studies that included a follow-up of at least 6-months are presented in Fig. 3. The overall mean difference between intervention and the control groups was 0.21 (95% CI: 0.04, 0.38; p=0.02), indicating a positive effect. A moderate, though not statistically significant, degree of heterogeneity was present in this analysis (Q = 6.37; $I^2 = 52.9\%$; p=0.11). Three depression studies reported data at 12-month follow-up [40, 41, 52]. The overall pooled RR was 0.42 (95% CI: 0.13, 1.35, p=0.15). A high degree of heterogeneity was detected (Q = 3.60; $I^2 = 72.2\%$; p=0.06).

Only one study with anxiety outcomes included a follow-up longer than 6 months [43]. The overall mean difference between the intervention and control groups was 0.24 (95% CI: 0.05, 0.43, p=0.01). At 6-months the overall RR for this study (iCBT arms compared to control arms) was 1.42 (95% CI: 0.537, 3.727; p=0.482).

Secondary analyses

The post-intervention SMDs and the pooled mean effect size for both universal and indicated/selected prevention interventions are presented in Fig. 4. The pooled mean

Sample/eligibility	Conditions	Support	Intervention	Follow-up period	Outcome	Conclusions	

Study	Sample/eligibility	Conditions	Support	Intervention	Follow-up period (rate)	Outcome	Conclusions	Quality assessment
Buntrock et al. [41, 42]	N = 406; German general pop. (no MDD on SCID). Aged 18+ years (73.9% female)	i. iCBT ii. Psychoed.	Automated SMS reminders, 2 h online trainer feedback	6 × 30 min sessions (3–6 weeks). Behavioural and problem-solving therapy.	6 weeks (90.1%) 6 months (80.0%) 12 months (82.3%) Mean sessions: 5.84	Symptom reduction (CES-D). MDD incidence.	6-week BG ES. Cohen's $d=0.69$ (F _{1,403} = 54.104, $p<0.01$). 6-month BG ES. Cohen's $d=0.28$ (F _{1,402} = 9.240, $p=0.03$). There was a significant difference in MDD incidence rates over 12 months favouring the intervention group (hazard ratio = 0.59, 95% CI: 0.42–0.82; $p=0.02$).	23
Christensen et al. [43]	N = 558. Australian Internet users (No anxiety disorder on MINI). Aged 18–30 years (80.6% female)	i. iCBT + Psychoed. (A) ii. A + telephone reminders iii. A + email reminders iii. A + email reminders v. Placebo website (B) v. B + telephone reminders	Differing reminder conditions, 2-min/week. No therapeutic content.	10 × 10 weekly sessions. Mindfulness-focussed CBT for anxiety (e-couch).	10 weeks (64.5%) 6 months (54.3%) 12 months (47.3%) Mean sessions: (1) 3.7; (ii) 7.3; (iii) 5.5; (iv) 3.7; (v) 8.3.	Symptom reduction (GAD-7). GAD incidence.	Significant time effects for each of the three follow-ups. No significant group x time effects for any comparison. Overall, indicated prevention of GAD was deemed not effective	21
Clarke et al. [46]	Relevant subgroup: n = 63; US HMO member adults (CES-D < 20), Aged 18+ years (75.6% female)	i. iCBT + Psychoed. ii. Usual care	No support.	7 chapters, CBT skills program (focusing on the cognitive restructuring techniques).	4 weeks (52.8%) 8 weeks (65.2%) 16 weeks (65.5%) 32 weeks (59.2%) Mean logins: 2.6	Symptom reduction (CES-D).	Significant reduction in symptoms in intervention participants compared to control at the 16-week (BG ES: Cohen's $d = 0.17$, $p < .05$) and 32-week (BG ES: Cohen's $d = 0.48$, $p < .01$) follow-up.	9
Cukrowicz et al. [47]	N = 152; US undergrad. (BAI ≤ 18; BDI ≤ 19). 95% aged 18-21 years (73.7% female)	i. Psychoed. + CBT ii. Psychoed.	Facilitated session.	6 × 20 min segments (1 laboratory session). Situational analysis-focussed CBT.	2 months (90.3%)	Symptom reduction (BAI & BDI).	BAI, BG ES: Cohen's $d = 0.24$ (F _{1,145} = 7.84, $p < 0.1$). BDI, BG ES: Cohen's $d = 0.27$ (F _{1,145} = 9.64, $p < 0.1$). Additional significant reductions on PANAS and STAI-S, and Reliable Change Index.	77
Imamura [44, 52]	N = 762, Japanese workers (No past month MDD on WHO-CID)). Aged 18+ years (16.1% female)	i. iCBT ii. Stress reduction tips email	Email reminders. Homework feedback from clinical psychologist.	6 × 30 min sessions (6 weeks). CBT skills program (self-monitoring, cognitive restructuring, assertiveness, problem solving, and relaxation).	3 months (79.5%) 6 months (77.7%) 12 months (67.1%) Mean sessions: 4.53	Symptom reduction (BDI-II). MDE incidence.	3-month BG ES: Cohen's $d = -0.14$, 95% CI: -0.30 to 0.02 ($t_{621.35} = -1.99$, $p < .05$). 6-month BG ES: Cohen's $d = -0.16$, 95% CI: -0.32	24

-	_	`
7	Г	2.
	⊱	
	U)
	_	7
	-	ر
	C	-
•	=	:
4	Н	
	_	-
	≥	-
	С	`
r	_	٦.
\)
`	Ξ	_
٠	1	7
í	~	
	L)
•	_	5
d	-	-
,	v	7
•	_	-
	•	-
	u)
4		
	i)
	_	-
	π	3
	Ċ	_
i	T	3
		_
	C	
1	,)
1	L	,
	`:	>
_	-	٠,
•	L.)
	-	÷
	_	J
Я	۰	,
ľ	1)
`	•	•
t	٠	1
•		•
	•	
1	q	,
	_	
1	ö	•
	-	•
Ñ	ä	
_'	.,	•
ı		

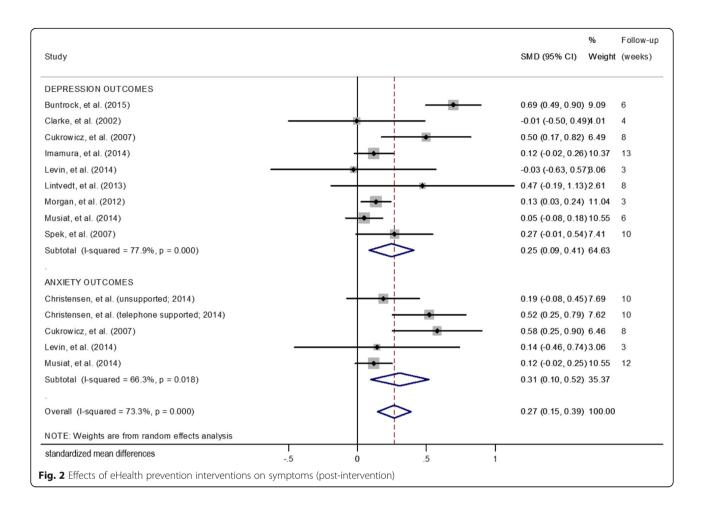
	19	22	50	21
to 0.00 ($t_{62135} = -1.99$, $p < .05$). 12-month BG ES: Cohen's $d = -0.08$, 95% CI: -0.26 to 0.09 ($t_{61033} = -1.42$, $p = .16$). Significant reduction in MDE incidence in intervention compared to control at 12-month (Log-rank $\chi^2 = 3.26$, $p < .01$) but not 6-month (Log-rank $\chi^2 = 3.26$, $p = .07$).	No significant between group differences were observed on depression, anxiety of stress among the non-distressed subgroup $(p > .10)$.	There was a significant increase in depressive symptoms for the subclinical control group compared to the intervention group $(F_{1,24}=6.86, p<.05; Hedges g=0.61).$	There was a small significant difference in depression symptoms in intervention group compared to control (d = 0.17, 95% CI: 0.01 to 0.34). There was a lower, although non-significant, risk of major depression in the active group.	Significant intervention effects were found in the high risk group but for those at low risk no significant change was detected in PHQ-9 (p > .999) or GAD-7 (n = 41.9)
	Symptom reduction (DASS).	Symptom reduction (CES-D).	Symptom reduction (PHQ-9).	Symptom reduction (PHQ-9; GAD-7).
	3 weeks (79.5%) 6 weeks (77.7%) ³ 92% completed program	8 weeks (68.0%) Mean modules: 2–3	3 weeks (54.8%) 6 weeks (42.9%) 95.6% received the emails	6 weeks (49.7%) ^a 12 weeks (38.3%) 47% completed a module
	2 sessions. Youth-focussed ACT program.	5 weekly modules. CBT, interpersonal therapy, relaxation self-help program (Moodgym) & psychoed. Program (Bluepages)	2 emails/week (6 weeks). Persuasive framing, tailoring, goal setting, limiting cognitive load.	5 × 30 min modules Personality trait-driven CBT program (PLUS)
	Email reminders.	Weekly automated assignments.	No support.	No support.
	i. ACT ii. Waitlist	i. Psychoed. + iCBT ii. Waitlist	i. Self-help emails ii. Psychoed. emails	i, iCBT ii, Student life program
	Relevant subgroup: n = 43; US undergrad. (DASS in normal range). Aged 18–21 years (53.9% female)	Relevant subgroup: n = 52; Norwegian undergrad. (subclinical: CES-D). Aged 18+ years (53.9% female)	N = 1326, English speaking gen. Pop. (subclinical: PHQ-9) Aged 18-79 years (77.6% female)	Relevant subgroup: n = 859, UK tertiary students (low risk on the SURPS). Aged 18-57 years (70.5% female)
	Levin et al. [48]	Lintvedt et al. [49]	Morgan et al. [50]	Musiat et al. [51]

 Table 2 Study characteristics (Continued)

ek et al. [40, 45]	N = 301; Dutch	i. iCBT	No support.	8 sessions (8 weeks)	10 weeks (60.1%)	Symptom reduction	Significant intervention	24
	older general pop.	ii. group CBT		Psychoed, and CBT	12 months (63.1%)	(BDI-II).	effects were found in	
	(no MDD on	iii waitlist		(Coping with depression)	Mean modules: 5.5		both intervention groups	
	WHO-CIDI).						compared to control.	
	Aged 50-75 years						No differences were	
	(63.5% female)						found between	
							interventions (Internet vs	
							control: post-treatment	
							BG ES: Cohen's $d = 0.55$;	
							12-month BG ES:	
							Cohen's $d = 0.53$).	

MDD major depressive disorder, MDE major depressive episode, Psychoed. psychoeducation, iCBT Internet Cognitive Behavioural Therapy, SCID Structured Clinical Interview for DSM, TAU treatment as usual, MINI Mini-International Neuropsychiatric Interview, HMO Health Maintenance Organization, BDI-II Beck Depression Inventory, BAI Beck Anxiety Inventory, WHO-CIDI World Health Organisation Composite International Diagnostic Interview, PHQ-9 Patient Health Questionnaire, GAD-7 Generalized Anxiety Disorder-7-item scale, BG ES between-group effect size, ACT Acceptance and Commitment Therapy, CES-D Center for Epidemiological Studies-Depression, DASS Depression Anxiety Stress Scale; undergraduate, PANAS Positive and Negative Affect Schedule, STAI-S State-Trait

Anxiety Inventory aResults not reported at this follow-up point



effect size for the studies of universal prevention programs was 0.29 (95% CI: 0.12, 0.46, p=0.001). A moderate degree of heterogeneity was detected (Q = 15.62; $I^2=55.2\%$; p=0.03). The pooled mean effect size for the indicated/selective prevention programs was almost identical at 0.25 (95% CI: 0.07, 0.44, p=0.007). A high degree of heterogeneity was detected (Q = 31.7; $I^2=84.2\%$; $p\leq0.001$).

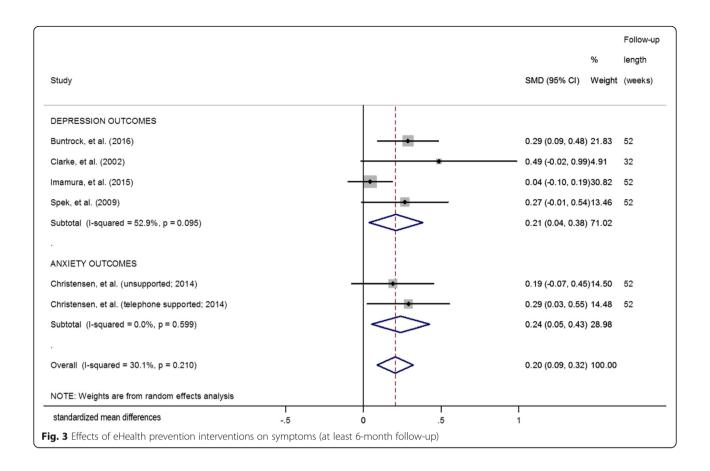
Analysis of publication bias

There was no evidence asymmetry upon inspection of funnel plots. However, due to the limited number of studies included in the analysis, Egger's linear regression model was also used. The Egger's regression test for asymmetry suggested that there was no significant publication bias for depression outcome studies (p = 0.429) anxiety outcome studies (p = 0.325), universal prevention (p = 0.622), or selective/indicated prevention (p = 0.331).

Discussion

This is the first systematic review and meta-analysis examining randomized controlled trials of eHealth

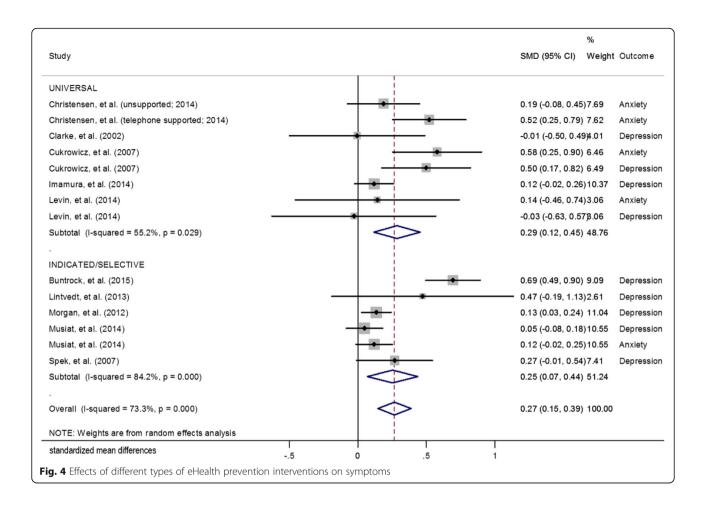
interventions aimed at preventing depression and anxiety in the general population. Our results were drawn from ten randomised controlled studies with fair to good quality. Results indicate that a range of different cognitive behavioural programs produce small, but overall positive effects on symptom reduction for anxiety and depression, at both an indicated/selective and universal prevention level. Although the effect sizes among eHealth prevention interventions appear to be smaller than that reported for face-to-face prevention interventions [53], eHealth has potential for more reach with fewer resources. Indeed, eHealth technologies may be able to overcome a range of financial, geographic, and time barriers that have previously existed in this area. As such, these symptom effects may have considerable impact at a population level. Furthermore, considering the prevalence [54] and impairment associated with even subsyndomal disorders [55-57], this effect has the potential to make meaningful change. Prevention interventions are never likely to produce large individual effect sizes, as they are delivered to the mass populations who are not unwell, but when translated to a population level, the overall impact of these small effects can be



substantial and result in dramatic improvements in public health outcomes [58]. The eHealth prevention interventions included in this meta-analysis produced similar pooled mean effect sizes for both depression and anxiety outcomes. This may be a consequence of the overlap in symptoms between these conditions [59] and the lack of diagnostic outcomes used. The majority of studies utilised some form of CBT, with behavioural, mindfulness, and problem-solving components often a major focus. It is consistently shown that eHealth interventions that include some form of guidance are associated with larger effect sizes than those that do not [60], interestingly, the degree of support provided for this sample was relatively minimal, and the heterogeneous nature of this support prohibited further exploration. Although reminders were consistently used in the studies reviewed, few provided any form of therapist feedback. This is of particular relevance when considering adherence rates and overall effectiveness, as subclinical populations (such as those studies here) have been said to lack intrinsic motivation for completing the programs evoked by a diagnostic treatment imperative [61]. Despite the relatively minimal guidance provided among the prevention studies, program adherence was moderate across the studies and not dissimilar to that of clinical studies [62, 63].

Overall, similar effectiveness was found across the universal and selected/indicated eHealth prevention interventions. Although there is some evidence to suggest selected/indicated interventions might be more successful that universal approaches [64, 65], the majority of published studies in this area utilise school-based populations. Furthermore, many universal interventions may not be appropriately powered to find such effects as the sample size required for universal prevention can be overwhelming [66, 67]. The findings presented here are in line with those of Jane-Llopis and colleagues [68], and cast some doubt on the categorical superiority of selected/indicated interventions within the general population.

What is evident from this review is not only the lack of true eHealth prevention trials published in the literature [17, 69], but of those trials that do specifically target a non-clinical sample (be it universal, selective, or indicated prevention), the primary (and in most cases the only) relevant outcome is short-term symptom reduction rather than a decrease in disorder incidence. Three depression studies [40, 41, 52] and one anxiety study [43] reported medium to long-term follow-up, with 12-month incidence rates reported for only two studies [41, 52]. While each of the studies



that examined depression diagnosis as an outcome reported significant differences at 12-months, when both were included in a meta-analysis the overall effect fell short of statistical significance. As such, there is inadequate evidence to suggest that eHealth interventions have an effect on long-term outcomes (especially for anxiety) and disorder incidence rates.

One of the key issues in conducting prevention trials is the sample sizes required to gain sufficient statistical power. For instance, it has been suggested that to demonstrate that a universal prevention program could reduce the rates of new onset depression over 12 months by 15%, the number of subjects required amounts to tens of thousands [13]. Furthermore, accurate diagnosticbased prevention within automated eHealth interventions is rare as this requires assessment contact with research staff, diminishing some key benefits of eHealth interventions (anonymity, low cost). Finally, the mental illness prevention field is relatively new [15], and although there has been promising results on the feasibility of prevention as a way of reducing the incidence and overall burden of common mental disorders at a community level, eHealth is also in its infancy [17].

The main strengths of this review include a detailed systematic search strategy and the objective assessment of the methodological rigor of each included study. Despite these strengths, there are a number of other limitations to this review. First, due to the limited number of studies, comparison of different theoretical approaches, different forms of prevention (universal, selective, or indicated), and other elements was difficult. Indeed, although this meta-analysis reported similar effectiveness among the universal and indicated/selective eHealth prevention interventions, there are classification issues that make interpretation difficult. For instance, due to the opt-in nature of research trials it is possible that the universal programs do not accurately reflect true universal prevention, as those taking part in such studies may have had symptoms of concern, which provided motivation for initial engagement. Conversely, some selective interventions of non-generalised populations were excluded from the review (e.g., postnatal, chronic pain), as they are often associated with fundamental differences which are likely to preclude the translation of such programs to other populations. Additionally, it would have been advantageous to make specific comparisons of differing theoretical approaches in order to determine which held most effectiveness in prevention, again limited numbers precluded this exploration. Similarly, the limited number of interventions and different types of techniques used may explain the heterogeneity observed in the data. The high levels of heterogeneity suggest treatment effect estimates vary among the studies, which may be due to different intervention content, engagement or difference in the populations sampled. While we utilised random effect models to help account for this, the remaining heterogeneity places some limitations on the interpretation of the pooled effect size, which may not be an accurate summary of the effects in all interventions. Secondly, as mentioned, self-report measures were the primary outcome in all studies, and therefore, conclusions are largely limited to reductions in symptoms rather than clinical diagnosis. Thirdly, as study populations were randomized, we conducted the meta-analysis under the assumption that there was no pre-test difference in scores for the control and treatment groups. Most studies reviewed tested for this and reported that no significant differences were present in the pre-test scores; however, in studies that did not, or where subgroups were used, this assumption may not hold [47]. Finally, as non-English publications and nonpublished articles were excluded, there is a possibility that such studies published in other languages or in the grey literature may have not been identified.

Although beyond the scope of this review it is important to note that one final limitation in evaluating effective prevention in this area is that of the search strategy [70]. The search specifically aimed to look at mental health disorders, however, this may have omitted relevant studies of wellbeing, or other less diagnostic studies (e.g., [71]). In short, these studies tend to measure reductions in the risk of illness by measuring symptoms of illness. In doing so the prevention techniques used were all 'therapeutic' (i.e., treatments intended to relieve or heal a disorder). This is a limitation across the clinical field of mental health prevention, as conditions lie on a spectrum and there is no accepted modifiable risk marker that is indicative of future illness. It would be useful to better understand the impact of CMD prevention interventions that do not target symptoms and whether other (non-therapeutic) techniques are effective (e.g., [72]). However, there is scepticism around the efficacy of wellbeing interventions as prevention [73].

Again, although beyond the scope of this review, a popular setting for prevention interventions is within school settings [74–77], due to the advantages of access and ease with which such programs can be incorporated into the curriculum. Modern workplaces are becoming increasingly aware of the cost and impact of mental illness at an employee level, and initiatives in this area

may lead to the workplace becoming an equivalent location where working-age adults can be engaged [33, 78].

Conclusions

In conclusion, this systematic review and meta-analysis found small but positive effects of eHealth prevention interventions for anxiety and depression. However, there is inadequate evidence on the medium to long-term effect of such interventions, and importantly, on the reduction of incidence of CMD. As little variation existed in the theories and techniques used it would be useful to explore other preventive strategies in eHealth delivery, (e.g. behavioural or mindfulness approaches), particularly those that have shown good effects in face-to-face sessions. Further work is needed to ascertain appropriate settings for such prevention work and to further explore the impact of eHealth psychological interventions on long-term incidence rates.

Abbreviations

95% CI: 95% confidence internal; ACT: Acceptance and Commitment Therapy; BAI: Beck Anxiety Inventory; BDI-II: Beck Depression Inventory; BG ES: Between-group effect size; CBT: Cognitive Behavioural Therapy; CES-D: Center for Epidemiological Studies-Depression; CMD: Common mental disorders; DASS: Depression Anxiety Stress Scale; GAD-7: Generalized Anxiety Disorder-7-item scale; HMO: Health Maintenance Organization; iCBT: Internet Cognitive Behavioural Therapy; MDD: Major depressive disorder; MDE: Major depressive episode; MINI: Mini-International Neuropsychiatric Interview; PANAS: Positive and Negative Affect Schedule; PHQ-9: Patient Health Questionnaire-9; Psychoed: Psychoeducation; REM: Random effects model; RR: Risk ratios; SCID: Structured Clinical Interview for DSM; SE: Standard error; SMD: Standardized mean differences; SMS: Short messaging service; STAI-S: State-Trait Anxiety Inventory; TAU: Treatment as usual; UK: United Kingdom; undergrad: Undergraduate; US: United States; WHO-CIDI: World Health Organisation Composite International Diagnostic Interview

Acknowledgements

This study was developed in partnership with beyondblue with donations from the Movember Foundation. RAC is funded by an Australian Research Council Future Fellowship. The authors would also like to acknowledge Ms. Jennifer Nicholas for additional independent review of articles and Ms. Helen Lang for her efforts in preparing for publication.

Fundina

This study was funded by beyondblue with donations from the Movember Foundation (grant number RG142316). SBH is supported by funding from NSW Health, while RAC is funded by an Australian Research Council Future Fellowship. Study conceptualisation and data extraction, analysis, and interpretation of data were completed independent of funders.

Availability of data and materials

All data generated or analysed during this study are included in this published article [and its supplementary information files].

Authors' contributions

MD had a primary role in conceptualisation, data review, data extraction, data analysis, write up and editing of this manuscript. IC had a role in data review, data extraction, write up and editing of this manuscript. RAC had a role in write up and editing of this manuscript. NG had a role in write up and editing of this manuscript. HC had a role in write up and editing of this manuscript. SBH had a role in conceptualisation, data review, data analysis, write up and editing of this manuscript. All authors have read and approved of the final manuscript.

Ethics approval and consent to participate

As this review of previously reported studies required no ethical approval or additional consent from participants.

Consent for publication

As this review of previously reported studies required no ethical approval or additional consent from participants.

Competing interests

The authors declare that they have no competing interests.

Publisher's Note

Springer Nature remains neutral with regard to jurisdictional claims in published maps and institutional affiliations.

Author details

¹School of Psychiatry, University of New South Wales, Sydney, NSW 2052, Australia. ²Brain and Mind Centre, University of Sydney, Camperdown, NSW 2050, Australia. ³School of Electrical and Information Engineering, University of Sydney, Sydney, NSW 2006, Australia. ⁴Black Dog Institute, Randwick, NSW 2031, Australia. ⁵St George Hospital, Kogarah, NSW 2217, Australia.

Received: 2 February 2017 Accepted: 21 August 2017 Published online: 29 August 2017

References

- Kessler RC, Berglund P, Demler O, Jin R, Merikangas KR, Walters EE. Lifetime prevalence and age-of-onset distributions of DSM-IV disorders in the National Comorbidity Survey Replication. Arch Gen Psychiatry. 2005;62(6):593–602.
- Demyttenaere K, Bruffaerts R, Posada-Villa J, Gasquet I, Kovess V, Lepine JP, Angermeyer MC, Bernert S, de Girolamo G, Morosini P, et al. Prevalence, severity, and unmet need for treatment of mental disorders in the World Health Organization world mental health surveys. Jama-J Am Med Assoc. 2004;291(21):2581–90.
- Saarni SI, Suvisaari J, Sintonen H, Pirkola S, Koskinen S, Aromaa A, Lönnqvist J. Impact of psychiatric disorders on health-related quality of life: general population survey. Br J Psychiatry. 2007;190:326–32.
- Cuijpers P, Smit F. Excess mortality in depression: a meta-analysis of community studies. J Affect Disord. 2002;72:227–36.
- Berto P, D'llario D, Ruffo P, Di Virgilio R, Rizzo F. Depression: cost-of-illness studies in the international literature: a review. J Ment Health Policy Econ. 2000:3:3–10.
- Greenberg PE, Birnbaum HG. The economic burden of depression in the US: societal and patient perspectives. Expert Opin Pharmacother. 2005;6:369–76.
- Smit F, Cuijpers P, Oostenbrink J, Batelaan N, de Graaf R, Beekman A. Excess costs of common mental disorders: population-based cohort study. J Ment Health Policy Econ. 2006;9:193–200.
- Henderson M, Harvey SB, Overland S, Mykletun A, Hotopf M. Work and common psychiatric disorders. J Roy Soc Med. 2011;104(5):198–207.
- Mathers CD, Loncar D. Projections of global mortality and burden of disease from 2002 to 2030. PLoS Med. 2006;3:e442.
- Andrews G, Issakidis C, Sanderson K, Corry J, Lapsley H. Utilising survey data to inform public policy: comparison of the cost-effectiveness of treatment of ten mental disorders. Br J Psychiatry. 2004;184:526–33.
- 11. Hickie IB. Preventing depression: a challenge for the Australian community. Med J Aust. 2002;177(Suppl):S85–6.
- Berkels H, Henderson J, Henke N, Kuhn K, Lavikainen J, Lehtinen V, Ozamiz A, Van den Heede P, Zenzinger K. Mental health promotion and prevention strategies for coping with anxiety, depression and stress related disorders in Europe. In. Dortmund: European Commission; 2004.
- Cuijpers P. Examining the effects of prevention programs on the incidence of new cases of mental disorders: the lack of statistical power. Am J Psychiatry. 2003;160(8):1385–91.
- Andrews G, Wilkinson DD. The prevention of mental disorders in young people. Med J Aust. 2002;177(Suppl):S97–S100.
- Cuijpers P, Beekman AT, Reynolds CF. Preventing depression: a global priority. J Am Med Assoc. 2012;307:1033–4.
- 16. Adam D. Mental health: on the spectrum. Nature. 2013;496(7446):416–8.

- Cuijpers P, van Straten A, Smit F, Mihalopoulos C, Beekman A. Preventing the onset of depressive disorders: a meta-analytic review of psychological interventions. Am J Psychiatr. 2008;165:1272–80.
- van't Veer-Tazelaar P, van Marwijk H, van Oppen P, van der Horst H, Smit F, Cuijpers P, Beekman A. Prevention of late-life anxiety and depression has sustained effects over 24 months: a pragmatic randomized trial. Am J Geriatr Psychiatr. 2011;19(3):230–9.
- van Zoonen K, Buntrock C, Ebert DD, Smit F, Reynolds CF, Beekman ATF, Cuijpers P. Preventing the onset of major depressive disorder: a meta-analytic review of psychological interventions. Int J Epidemiol. 2014;43(2):318–29.
- Andrews G, Cuijpers P, Craske MG, McEvoy P, Titov N. Computer therapy for the anxiety and depressive disorders is effective, acceptable and practical health care: a meta-analysis. PLoS One. 2010;5(10):e13196.
- Richards D, Richardson T. Computer-based psychological treatments for depression: a systematic review and meta-analysis. Clin Psychol Rev. 2012;32:329–42.
- 22. Andersson G, Cuijpers P. Internet-based and other computerized psychological treatments for adult depression: a meta-analysis. Cogn Behav Ther. 2009;38:196–205.
- So M, Yamaguchi S, Hashimoto S, Sado M, Furukawa TA, McCrone P. Is computerised CBT really helpful for adult depression?-a meta-analytic reevaluation of CCBT for adult depression in terms of clinical implementation and methodological validity. BMC Psychiatry. 2013;13(1):1–14.
- Spek V, Cuijpers P, Nyklicek I, Riper H, Keyzer J, Pop V. Internet-based cognitive behaviour therapy for symptoms of depression and anxiety: a meta-analysis. Psychol Med. 2007;37(3):319–28.
- Hirai M, Clum GA. A meta-analytic study of self-help interventions for anxiety problems. Behav Ther. 2006;37:99–111.
- Higgins J, Green S. Cochrane Handbook for Systematic Reviews of Interventions Version 5.1.0 [updated March 2011]. The Cochrane Collaboration, 2011. Available from http://handbook.cochrane.org.
- Liberati A, Altman DG, Tetzlaff J, Mulrow C, Gøtzsche PC, Ioannidis JPA, Clarke M, Devereaux PJ, Kleijnen J, Moher D. The PRISMA statement for reporting systematic reviews and meta-analyses of studies that evaluate health care interventions: explanation and elaboration. PLoS Med. 2009;6(7):e1000100.
- Griffiths KM, Farrer L, Christensen H. The efficacy of internet interventions for depression and anxiety disorders: a review of randomised controlled trials. Med J Aust. 2010;192(11 Suppl):S4–11.
- StataCorp. Stata Statistical Software: Release 12. In. College Station, TX: StataCorp LP; 2011.
- Downs S, Black N. The feasibility of creating a checklist for the assessment of the methodological quality both of randomised and non-randomised studies of health care interventions. J Epidemiol Community Health. 1998;52:377–84.
- Olivo S, Macedo L, Gadotti I, Fuentes J, Stanton T, Magee D. Scales to assess the quality of randomized controlled trials: a systematic review. Phys Ther. 2008;88:156–75.
- Nieuwenhuijsen K, Bültmann U, Neumeyer-Gromen A, Verhoeven A, Verbeek J, van der Feltz-Cornelis C. Interventions to improve occupational health in depressed people. Cochrane Database Syst Rev. 2008:CD006237.
- Tan L, Wang M-J, Modini M, Joyce S, Mykletun A, Christensen H, Harvey SB. Preventing the development of depression at work: a systematic review and meta-analysis of universal interventions in the workplace. BMC Med. 2014:12:74.
- Samoocha D, Bruinvels D, Elbers N, Anema J, van der Beek A. Effectiveness of web-based interventions on patient empowerment: a systematic review and meta-analysis. J Med Internet Res. 2010;12:e23–10.
- Cohen J. Statistical power analysis for the behavioral sciences. Hillsdale, NJ: Lawrence Erlbaum Associates; 1988.
- Deeks J, Higgins J, Altman D. Analysing data and undertaking meta-analyses.
 In: Cochrane Handbook for Systematic Reviews of Interventions Version 510.
 edn. Edited by Higgins J, Green S: The Cochrane Collaboration; 2011.
- 37. Sutton AJ, Abrams KR, Jones DR. An illustrated guide to the methods of meta-analysis. J Eval Clin Pract. 2001;7(2):135–48.
- 38. Higgins J, Thompson S, Deeks J, Altman D. Measuring inconsistency in meta-analyses. Br Med J. 2003;327:557–60.
- Dickersin K. The existence of publication bias and risk factors for its occurrence. JAMA. 1990;263:1385–9.
- Spek V, Cuijpers P, Nyklicek I, Smits N, Riper H, Keyzer J, Pop V. One-year follow-up results of a randomized controlled clinical trial on internet-based

- cognitive behavioural therapy for subthreshold depression in people over 50 years. Psychol Med. 2008;38(5):635–9.
- 41. Buntrock C, Ebert D, Lehr D, et al. Effect of a web-based guided self-help intervention for prevention of major depression in adults with subthreshold depression: a randomized clinical trial. JAMA. 2016;315(17):1854–63.
- Buntrock C, Ebert D, Lehr D, Riper H, Smit F, Cuijpers P, Berking M. Effectiveness of a web-based cognitive behavioural intervention for subthreshold depression: pragmatic randomised controlled trial. Psychother Psychosom. 2015;84(6):348–358.
- Christensen H, Batterham P, Mackinnon A, Griffiths KM, Hehir KK, Kenardy J, Gosling J, Bennett K. Prevention of generalized anxiety disorder using a web intervention, iChill: randomized controlled trial. J Med Internet Res. 2014;16(9):176–89.
- Imamura K, Kawakami N, Furukawa TA, Matsuyama Y, Shimazu A, Umanodan R, Kawakami S, Kasai K. Effects of an internet-based cognitive behavioral therapy (iCBT) program in Manga format on improving subthreshold depressive symptoms among healthy workers: A randomized controlled trial. PLoS One. 2014;9(5):e97167.
- Spek V, Nyklícek I, Smits N, Cuijpers P, Riper H, Keyzer J, Pop V. Internet-based cognitive behavioural therapy for subthreshold depression in people over 50 years old: a randomized controlled clinical trial. Psychol Med. 2007;37(12):1797–806.
- Clarke G, Reid E, Eubanks D, O'Connor E, DeBar LL, Kelleher C, Lynch F, Nunley S. Overcoming depression on the internet (ODIN): a randomized controlled trial of an internet depression skills intervention program. J Med Internet Res. 2002;4(3):E14.
- Cukrowicz KCJ, Thomas E Jr. Computer-based intervention for anxious and depressive symptoms in a non-clinical population. Cogn Ther Res. 2007;31(5):677–93.
- Levin ME, Pistorello J, Seeley JR, Hayes SC. Feasibility of a prototype webbased acceptance and commitment therapy prevention program for college students. J Am Coll Heal. 2014;62(1):20–30.
- Lintvedt OK, Griffiths KM, Sorensen K, Ostvik AR, Wang CE, Eisemann M, Waterloo K. Evaluating the effectiveness and efficacy of unguided internetbased self-help intervention for the prevention of depression: a randomized controlled trial. Clin Psychol Psychother. 2013;20(1):10–27.
- Morgan AJ, Jorm AF, Mackinnon AJ. Email-based promotion of self-help for subthreshold depression: mood memos randomised controlled trial. Br J Psychiatry. 2012;200(5):412–8.
- Musiat P, Conrod P, Treasure J, Tylee A, Williams C, Schmidt U. Targeted prevention of common mental health disorders in university students: randomised controlled trial of a transdiagnostic trait-focused web-based intervention. PLoS One. 2014;9(4):e93621.
- Imamura K, Kawakami N, Furukawa TA, Matsuyama Y, Shimazu A, Umanodan R, Kawakami S, Kasai K. Does internet-based cognitive behavioral therapy (iCBT) prevent major depressive episode for workers? A 12-month follow-up of a randomized controlled trial. Psychol Med. 2015;45(9):1907–17.
- Cuijpers P, Smit F, van Straten A. Psychological treatments of subthreshold depression: a meta-analytic review. Acta Psychiatr Scand. 2007;115(6):434–41.
- Cuijpers P, De Graaf R, Van Dorsselaer S: Minor depression: risk profiles, functional disability, health care use and risk of developing major depression. J Affect Disord. 2004;79:71–79.
- Fergusson DM, Horwood LJ, Ridder EM, Beautrais AL. Subthreshold depression in adolescence and mental health outcomes in adulthood. Arch Gen Psychiatry. 2005;62:66–72.
- Oxman T, Sengupta A. Treatment of minor depression. Am J Geriatr Psychiatr. 2002;10:256–64.
- Beekman A, Geerlings S, Deeg D, Smit J, Schoevers R, de Beurs E, Braam A, Penninx B, van Tilburg W. The natural history of late-life depression: a 6-year prospective study in the community. Arch Gen Psychiatry. 2002;59:605–11.
- 58. Rose G. The strategy of prevention medicine. Oxford: Oxford University Press; 1994.
- Zbozinek TD, Rose RD, Wolitzky-Taylor KB, Sherbourne C, Sullivan G, Stein MB, Roy-Byrne PP, Craske MG. Diagnostic overlap of generalized anxiety disorder and major depressive disorder in a primary care sample. Depression and anxiety. 2012;29(12):1065–71.
- Johansson R, Andersson G. Internet-based psychological treatments for depression. Expert Rev Neurother. 2012;12:861–70.
- Ryan RM, Deci EL. Self-determination theory and the facilitation of intrinsic motivation, social development and well-being. Am Psychol. 2000;55(1):68–78.

- Donker T, Batterham PJ, Warmerdam L, Bennett K, Bennett A, Cuijpers P, Griffiths KM, Christensen H. Predictors and moderators of response to internet-delivered interpersonal psychotherapy and cognitive behavior therapy for depression. J Affect Disord. 2013;151(1):343–51.
- 63. Leykin Y, Muñoz RF, Contreras O, Latham MD. Results from a trial of an unsupported internet intervention for depressive symptoms. Internet Interventions. 2014;1(4):175–81.
- Sheffield JK, Spence SH, Rapee RM, Kowalenko N, Wignall A, Davis A, McLoone J. Evaluation of universal, indicated, and combined cognitivebehavioral approaches to the prevention of depression among adolescents. J Consult Clin Psychol. 2006;74(1):66–79.
- Merry S, McDowell H, Wild CJ, Bir J, Cunliffe R. A randomized placebocontrolled trial of a school-based depression prevention program. J Am Acad Child Adolesc Psychiatry. 2004;43:538–47.
- Muñoz RF, Cuijpers P, Smit F, Barrera AZ, Leykin Y. Prevention of major depression. Annu Rev Clin Psychol. 2010;6:181–212.
- Cuijpers P. Examining the effects of prevention programs on the incidence of new cases of mental disorders: the lack of statistical power. Am J Psychiatr. 2003;160(8):1385–91.
- Jane-Llopis E, Hosman C, Jenkins R, Anderson P. Predictors of efficacy in depression prevention programmes: meta-analysis. Br J Psychiatry. 2003:183:384–97.
- Cuijpers P, Van Straten A, Smit F. Preventing the incidence of new cases of mental disorders: a meta-analytic review. J Nerv Ment Dis. 2005;193:119–25.
- 70. Calvo RA, Peters D. Positive computing: technology for wellbeing and human potential. Cambridge: MIT Press; 2014.
- Ghandeharioun A, Azaria A, Taylor S, Picard RW. "Kind and grateful": a context-sensitive smartphone app utilizing inspirational content to promote gratitude. Psychology of Well-Being. 2016;6(1):1–21.
- Kramer ADI, Guillory JE, Hancock JT. Experimental evidence of massivescale emotional contagion through social networks. Proc Natl Acad Sci. 2014;111(24):8788–90.
- 73. Hotopf M, Mehta N, Henderson M, Wessely S. Wellbeing interventions: no evidence they prevent mental illness. Lancet. 2015;386(9996):852–3.
- O'Kearney R, Gibson M, Christensen H, Griffiths KM. Effects of a cognitivebehavioural internet program on depression, vulnerability to depression and stigma in adolescent males: a school-based controlled trial. Cogn Behav Ther. 2006;35(1):43–54.
- O'Kearney R, Kang K, Christensen H, Griffiths K. A controlled trial of a schoolbased internet program for reducing depressive symptoms in adolescent girls. Depression & Anxiety. 2009;26(1):65–72.
- Newton NC, Teesson M, Vogl LE, Andrews G. Internet-based prevention for alcohol and cannabis use: final results of the climate schools course. Addiction. 2010;105(4):749–59.
- Neil AL, Christensen H. Efficacy and effectiveness of school-based prevention and early intervention programs for anxiety. Clin Psychol Rev. 2009;29(3):208–15.
- Mykletun A, Harvey SB. Prevention of mental disorders: a new era for workplace mental health. Occup Environ Med. 2012;69(12):868–9.

Submit your next manuscript to BioMed Central and we will help you at every step:

- We accept pre-submission inquiries
- Our selector tool helps you to find the most relevant journal
- We provide round the clock customer support
- Convenient online submission
- Thorough peer review
- Inclusion in PubMed and all major indexing services
- Maximum visibility for your research

Submit your manuscript at www.biomedcentral.com/submit

